

# 9W deep anti-glare LED CCT downlight

Model No.: FUT076

### **Product Feature**

- Deep plastic enclosure with best anti-glare performance,UGR≤16
- Dimmable color temperature from 2700-6500K
- · 2.4G wireless transmission technology
- smooth dimming with 4096 level, mini brightness 0.1%
- · Signal auto transmitting extend distance of communication
- · Have DND function, usually used in power failure area and save power
- Support TUYA SMART app control (2.4G gateway is needed)
- Support third party voice control like Alexa, Google assistant,
  Yandex Alice, Tmall Genie, Baidu and Xiaomi



# **Product Parameter**

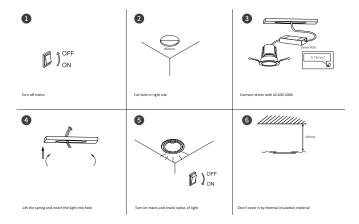
Product Name::	9W deep anti-glare LED CCT downlight	IP rate:	IP20
Model No.:	FUT076	Working Temperature:	-10~40°C
Input voltage:	AC100~240V 50/60Hz	Hole Size:	60mm
Power:	9W	Dimming Level:	4096
Power factor:	>0.5	Dimming Range:	0.1-100%
CRI:	>90	Dimming Curve:	logarithmic
Color temperature:	2700~6500K	- EMC Standard (EMC):	ETSI EN 301 489-1 V2.2.3
Luminous Flux:	700LM		ETSI EN 301 489-3 V2.3.2
Luminous efficiency:	77.8LM/W	Security Standard (LVD):	ET IEC 60598-1:2021+A11:2022 EN 60598-2-2: 2012
Beam Angle:	24°		EN IEC 62031:2020+A11:2021 EN 62498:2015+A1:2022
Protocol:	2.4GHz RF	Radio equipment (RED) :	ETSI EN 300 440 V2.2.1
Control Distance:	30M	Certification	CE, EMC, LVD, RED

## **Dimension**



## **Installation Tips**

Please read instruction before installing it, you can contact with our service center if there is any technical issue



Lighting source can not be replaced, please buy new light if the light is over lifetime

## Auto transmitting

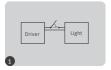
### signal auto transmitting

The light receive signal from remote and auto transmitting to another lights within 30m, it can extend unlimited distance



# Link/Unlink

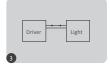
### Link controller must link with remote before using it







short press " | " 3 times within 3 seconds

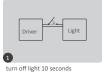


link is done once light flashes 3 times slowlyyy



Link is failed if light doesn't flash, please repeat above steps (Attention: can not link again if remote already finished linking)

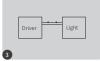
#### Unlink.



and turn on again



seconds



link is done once light flashes 10 times quickly



Unlink is faild if light doesn't flash, please repeat above steps (Attention: no need to unlink if the light never be linked)

# Compatible Remote (purchase separately)









FUT094

FUT006

FUT007

FUT087/ FUT087-B

















B1/B1-B/T1

B2/T2

K1/K1-B

K2/K2-B

C1

C3

Y2

### Turn ON DND:

Short press "OFF' 3 times within 3 seconds and short press "ON' 3 times, DND mode is activated if the light flashes 4 times quickly

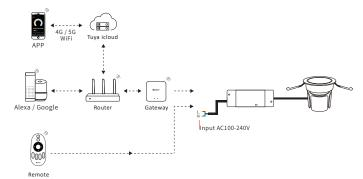
Attention: The status of light ( ON or OFF) is same as turn on or off mains

#### Turn off DND

Short press "ON' 3 times within 3 seconds and short press "OFF" 3 times, DND mode is shut down if the light flashes 4 times slowly

Attention: The light is always ON if turn on or off mains

# **Connection Diagram**



## **Attention**

- 1. Please ensure that voltage. N and L are correct connection, it will damage the light with wrong wiring
- 2.Please turn off mains before wiring cable and ensure that connection don't have any problem like short circuit
- 3.Don't disassemble it if you are not expert
- 4.Don't use it near magnetic or metal area, it will affect signal and reduce distance.

